MODULAR 4-WAY VALVES



R-401

4-Way Valve

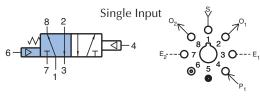


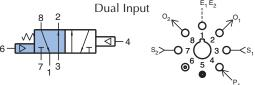
Features:

- Indicator shows valve in shaded position
- Micro gap construction snap action and no blow by
- Balanced design allows speed control at exhausts

Performance:

Flow: 9 scfm @ 100 psig Pilot Pressure Minimum: 40 psig Temperature: 32 to 180°F Working Pressure: 0 to 150 psig





Description:

R-401 is a 4-way, spring return, pilot operated, fully ported 5-ported 4-way valve. R-401 is a versatile component in basic logic circuits, and can perform all 2, 3, and 4-way functions. Operates double acting cylinders, and allows speed control by restricting exhaust ports. It can be used with one input, two independent outputs and two independent exhausts, or with two independent inputs, two independent outputs and a common exhaust. Auxiliary pilot feature.

R-402

4-Way Valve

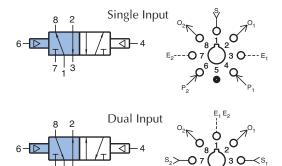


Features:

- Indicator shows valve in shaded position
- Micro gap construction snap action and no blow by
- Balanced design allows speed control at exhausts

Performance:

Flow: 9 scfm @ 100 psig Pilot Pressure Minimum: 20 psig Temperature: 32 to 180°F Working Pressure: 0 to 150 psig



Description:

R-402 is a 4-way, double piloted, fully ported, 2-position valve. R-402 is a versatile component in basic logic circuits, and can perform all 2-, 3-, and 4-way functions. Operates double acting cylinders, and allows speed control by restricting exhaust ports.